

ELHI PUBLIC SCHOOL ALIGARH HOLIDAY HOMEWORK SESSION-2024-25 CLASS – NURSERY

Dear Parents,

Greetings from D.P.S. Fraternity!

We hope the children enjoyed their first spell in school as much as we enjoyed getting to know them. The school is a second home. Hope our children have started feeling at home in school by now. Summer vacation is round the corner. It brings a respite from the sweltering heat, an ocean of time to relax & rejuvenate, to pursue hobbies and to spend time with dear ones. Give your child the ultimate gift of time. To keep our little ones indoors in the sweltering heat and to utilize their time with constructive and creative activities, we are sending a few assignments that would help the child to get a grasp of the work done in the school .Wishing you and your ward an exciting, enriching and exhilarating vacation.





Know your Home Play different games with your kids to encourage them to express freely and make them more responsible. It is going to increase their self-confidence and help them grow into as independent and confident individual. Collect things that belong to different rooms in the house and ask your child to name the objects and the room which they belong to. Help them to place the things back at the right place.

Get Close to Nature Take your child for regular morning walk to breathe in fresh air. Make him/her aware of the benefits of morning walk and talk about different types of plants, flowers and birds so he/she can generate love for nature. This will also enhance their conversation skills.

Let's converse in English and use magical words

How are you? I am fine, Thank you.

I am thirsty, Please give me water.

I am hungry, Please give me food/fruit.

I have finished my work/food.

Please open/close my bottle/tiffin/bag.

Please switch on/off the light/fan.

Can we please go out and have an ice cream.

Please trim my nails.

Please tell me a story.

I am feeling sleepy



Life Skills Activities:

- **1. Table Lay Out:** From putting a napkin in their lap, to clearing their plate off the table and everything in between, the child should learn the table manners.
- **2. Be a folding helper:** Take help from elder to fold your clothes and become a folding helper at home.
- **3. Cupboard Helper:** Sit with your parents and organize your cupboard nicely and neatly.



Colour the good choices green and the bad choices red.



Gross Motor Skills Activities:

do 3 somersaults

- **1. Fun Hand Games:** Try out some fun hand games with your elders like Thumb wrestling, Finger spelling, hand clapping games etc.
- 2. Water Transfer with Sponge: For this activity follow the directions below:
- a) Fill one container with water and set up other containers adjacent to it.
- b) Dip sponges into the water until they are saturated.
- c) Carry sponge to empty buckets and "squeeeeezzzeee" all the water out.
- d) Repeat until you've moved all the water out of it's original container.
 - **3. What's your Name:** Spell out your full name and enjoy the activity listed for each letter in the given alphabet chart.



do 10 push-ups


Fine Motor Skills Activities:

- **1. Painting with cotton balls:** Take cotton balls, dip them in different colours, and draw a rainbow on the given ivory sheets.
- **2. Tear & paste Activity:** Draw an outline sketch of a butterfly, now tear craft papers or glitter sheets of different colours and paste them within the outline.

OR

2. Wall Hanging- Make a wall hanging using ice cream sticks and clay and decorate it nicely using glitter sheets.







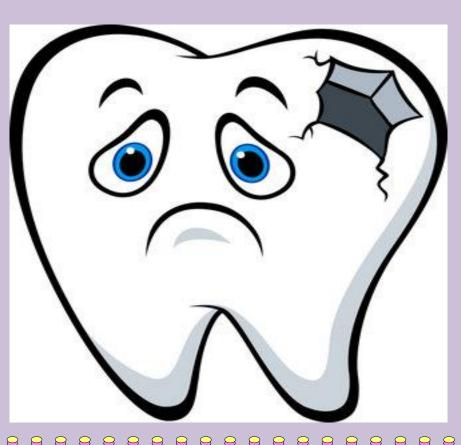






Strong and healthy are my teeth

Here is an image tooth with pictures of healthy food and junk food. Make your child cut and paste pictures of healthy food around the happy tooth and pictures of junk food around the sad tooth.









REVISE AND PRACTICE:

- English-vocabulary & phonic sounds of letters L,T,I,E and practice writing the same letters on given sheets.
- Hindi-Recognition and vocabulary of letter31, 311, ま, ま, 3 and do pages 6 and 7.
- Maths practice oral counting 1 -20 and practice writing no. 1 to 5 on given sheets.
- EVS- Do pages 20,24,26,27 of EVS book

GADGET FREE HOUR:

Consider dedicating one hour each day to being gadget-free and spending quality time with your children. Spend time together- eating, laughing, playing and rediscovering the pleasure of each other's company. It's a great way to strengthen family bonds and create lasting memories together.



IMPORTANT POINTS

- 1. Kindly submit the holiday homework and all the books on the re-opening day of the school.
- 2. We are sending clay, ice-cream sticks, pastel sheets, craft papers, paper plate for all homework activities and please keep all the remaining craft material with you at home only.

Ms. Shalini Singh (Class Coordinator)

Ms.Shalini Jain (Academic Coordinator)

Ms. Arti Jha (Principal)